

	Score
Lowest	10
Lower Quartile	20
Median	60
Upper Quartile	75
Highest	100

The interquartile range is:

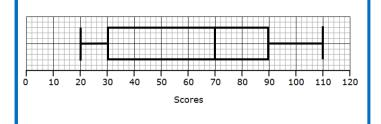
85 - 40 = 45



	Score
Lowest	10
Lower Quartile	20
Median	45
Upper Quartile	70
Highest	90

The interquartile range is:

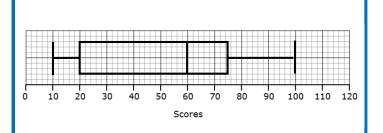
65 - 30 = 35



	Score
Lowest	20
Lower Quartile	30
Median	44
Upper Quartile	65
Highest	90

The interquartile range is:

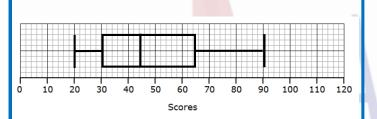
90 - 30 = 60



	Score
Lowest	10
Lower Quartile	20
Median	34
Upper Quartile	60
Highest	80

The interquartile range is:

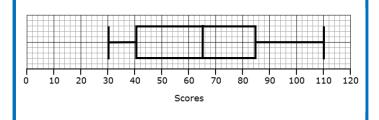
70 - 20 = 50



	Score
Lowest	30
Lower Quartile	40
Median	65
Upper Quartile	85
Highest	110

The interquartile range is:

60 - 20 = 40



	Score
Lowest	20
Lower Quartile	30
Median	70
Upper Quartile	90
Highest	110

The interquartile range is:

75 - 20 = 55